




TIW ROD SYSTEMS FOR MARINA SHEET PILES AND TIEBACK ANCHORS



EFTCG ROCKBARS Tie Rod Advantages

- Lower costs with higher strengths and lighter weights.
- Continuously threaded for maximum versatility or threaded on ends only
- Durable threads and components capable of developing the full capacity of the bar
- Both right hand and left hand threads available upon request to tighten tie rods using turnbuckles or sleeve nuts.
- 50 foot stock lengths, 60 foot available on special request.
- Several options of corrosion protection available from simple coatings to advanced designs for aggressive environments.





150 KSI All-Thread-Bar

EFTCG ROCKBARS 150 KSI All-Thread Bar consist of high tensile steel available in seven diameters from 1" (26 mm) to 3" (75 mm) with guaranteed tensile strengths up to 1027 kips (4568 kN). All diameters are available in continuous lengths up to 50'. Bars are provided with cold rolled threads over all or a portion of the bar's length. All tension components for the systems are designed to develop 100% of the bars published ultimate strength. Bars are produced to ASTM A-722 physi-cal standards. EFTCG ROCKBARS All-Thread 150 KSI Bar must never be welded, subjected to the high heat of a torch, or used as a ground. Field cutting should be done with an abrasive wheel or band saw. All components of the systems are designed and manufactured in the United States and have been proven on job sites around the world.



Grade 75 All-Thread Rebar

EFTCG ROCKBARS 75 All-Thread Rebar is a continuously threaded bar specially designed to be used with fasteners. Common applications for the Grade 75 All-Thread Rebar are tie rods and ground anchors. All-Thread Rebar is available in 11 diam-eters from #6 (20 mm) through #28 (89 mm) with ultimate tensile strengths up to 961 kips (4274 kN) and lengths up to 50 feet. The bars are provided with a special thread designed to meet the requirements of ASTM A615 and Canadian Rebar Specifications CSA-G30.18-M92.

Threads are cold rolled on the entire length or a portion of the bar as desired. Because of the full 360 degrees concentric thread, EFTCG ROCKBARS All-Thread Rebar should only be bent under special provisions. All tension components are designed to develop 100% of the bar's published ultimate strengths. All components for the system are manufactured in North America.



Conversion Chart

EFTCG ROCKBARS All-Thread-Bars are more economical than heavier ASTM A36 upset threaded rods. All-Thread Bars are usually on the order of 10-30% less expensive than A36 tie rods when bar comparisons are based on equivalent ultimate strengths. Not only are the bars less expensive but since the bars are smaller they are lighter. Additional savings result with smaller connectors, protective coatings and material freight. The bars below are shown in sizes relative to each other and have approximately equal yield strength.







Old A36 Tie Rods

Grade 75 All-Thread Rebar

150 KSI All-Thread-Bar

Actual Tie Rod Diameter	Heavy Upset Thread Diameter	Nominal Weight	Minimum Yield Strength	Minimum Ultimate Strength		Bar Designation & Nominal Diameter	Approx. Thread Major Dia.	Nominal Weight	Minimum Yield Strength	Minimum Ultimate Strength		Nominal Bar Diameter	Approx. Thread Major Dia.	Nominal Weight	Minimum Yield Strength	Minimum Ultimate Strength
1-1/4" (32 mm)	1-1/2" (38 mm)	4.17 lbs/ft (6.21 kg/m)	44.2 kips (197 kN)	71.2 kips (317 kN)	-	#8 - 1"	1-1/8"	2.7 lbs/ft	59.3 kips	79 kips	-					
1-3/8" (36 mm)	1-3/4" (43 mm)	5.05 lbs/ft (7.52 kg/m)	53.5 kips (238 kN)	86.2 kips (383 kN)	-	(25 mm)	(28.6 mm)	(3.94 kg/m)	(264 kN)	(351 kN)	-					
1-1/2" (38 mm)	2" (51 mm)	6.01 lbs/ft (8.94 kg/m)	63.6 kips (283 kN)	103 kips (456 kN)	-	#9 - 1-1/8"	1-1/4"	3.4 lbs/ft	75 kips	100 kips	-	1" (26 mm)	1-1/8" (28.6 mm)	3.09 lbs/ft (4.6 kg/m)	102 kips (454 kN)	128 kips (567 kN)
1-5/8" (41 mm)	2" (51 mm)	7.05 lbs/ft (10.5 kg/m)	74.7 kips (332 kN)	120 kips (535 kN)	-	(29 mm)	(31.8 mm)	(5.06 kg/m)	(334 kN)	(445 kN)	-					
1-3/4" (43 mm)	2-1/4" (57 mm)	8.18 lbs/ft (12.2 kg/m)	86.6 kips (385 kN)	140 kips (620 kN)	-	#10 - 1-1/4" (32 mm)	1-3/8" (34.9 mm)	4.3 lbs/ft (5.50 kg/m)	95.3 kips (424 kN)	127 kips (565 kN)	-					
2" (51 mm)	2-1/2" (65 mm)	10.7 lbs/ft (15.9 kg/m)	113 kips (503 kN)	182 kips (810 kN)	-	#11 - 1-3/8" (36 mm)	1-1/2" (38.1 mm)	5.3 lbs/ft (7.85 kg/m)	117 kips (521 kN)	156 kips (694 kN)	-	1-1/4"	1-7/16"	4.51 lbs/ft	150 kips	188 kips
2-1/4" (57 mm)	2-3/4" (70 mm)	13.5 lbs/ft (20.1 kg/m)	143 kips (636 kN)	231 kips (1026 kN)	-	#14 - 1-3/4" (43 mm)	1-7/8" (47.6 mm)	7.65 lbs/ft (11.8 kg/m)	169 kips (750 kN)	225 kips (1001 kN)	-	(32 mm)	(36.5 mm)	(6.71 kg/m)	(667 kN)	(834 kN)
2-1/2" (65 mm)	3-1/4" (83 mm)	16.7 lbs/ft (24.9 kg/m)	177 kips (787 kN)	285 kips (1266 kN)	-						-	1-3/8" (36 mm)	1-9/16" (39.7 mm)	5.71 lbs/ft (8.50 kg/m)	190 kips (843 kN)	237 kips (1054 kN)
2-3/4" (70 mm)	3-1/2" (89 mm)	20.2 lbs/ft (30.1 kg/m)	214 kips (952 kN)	345 kips (1532 kN)	-	#18 - 2-1/4"	2-7/16"	13.6 lbs/ft	300 kips	400 kips	-					
3" (76 mm)	3-3/4" (95 mm)	24.0 lbs/ft (35.7 kg/m)	254 kips (1130 kN)	410 kips (1823 kN)	-	(57 mm)	(61.9 mm)	(19.6 kg/m)	(1335 kN)	(1780 kN)	-	1-3/4" (46 mm)	2" (50.8 mm)	9.06 lbs/ft (13.5 kg/m)	312 kips (1388 kN)	390 kips (1734 kN)
3-1/4" (83 mm)	4" (102 mm)	28.2 lbs/ft (42.0 kg/m)	299 kips (1330 kN)	481 kips (2141 kN)	-						-					
3-1/2" (89 mm)	4-1/4" (108 mm)	32.7 lbs/ft (48.7 kg/m)	346 kips (1539 kN)	558 kips (2482 kN)	-	#20 - 2-1/2" (64 mm)	2-3/4" (69.9 mm)	16.7 lbs/ft (24.8 kg/m)	368 kips (1637 kN)	491 kips (2184 kN)	-					
3-3/4" (95 mm)	4-1/2" (114 mm)	37.6 lbs/ft (56.0 kg/m)	398 kips (1770 kN)	641 kips (2851 kN)	-						-	2-1/4" (57 mm)	2-1/2" (63.5 mm)	14.1 lbs/ft (20.8 kg/m)		613 kips (2727 kN)
4" (102 mm)	4-1/2" (114 mm)	43.1 lbs/ft (64.1 kg/m)	452 kips (2011 kN)	729 kips (3242 kN)	-	#24 - 3" (76 mm)	3-3/16" (81.0 mm)	24.0 lbs/ft (35.8 kg/m)	512 kips (2277 kN)	682 kips (3034 kN)	-					
4-1/4" (105 mm)	4-3/4" (121 mm)	48.6 lbs/ft (72.3 kg/m)	511 kips (2273 kN)	823 kips (3661 kN)	-						-	2-1/2"	2-3/4"	18.2 lbs/ft	622 kips	778 kips
4-1/2" (114 mm)	5" (127 mm)	54.5 lbs/ft (81.1 kg/m)	573 kips (2549 kN)	922 kips (4101 kN)	-						-	(65 mm)	(69.9 mm)	(27.1 kg/m)	(2766 kN)	(3457 kN)
4-3/4" (121 mm)	5-1/4" (133 mm)	60.7 lbs/ft (90.3 kg/m)	638 kips (2838 kN)	1028 kips (4573 kN)	-	#28 - 3-1/2" (89 mm)	3-3/4" (95.3 mm)	32.7 lbs/ft (48.6 kg/m)	720 kips (3206 kN)	961 kips (4274 kN)	-					
5" (127 mm)	5-1/2" (140 mm)	67.3 lbs/ft (100 kg/m)	707 kips (3145 kN)	1139 kips (5067 kN)	-						-	3" (75 mm)	3-1/8" (79.4mm)	24.1 lbs/ft (35.8 kg/m)	822 kips (3656 kN)	1027 kips (4568 kN)
5-1/4" (133 mm)	5-3/4" (146 mm)	74.2 lbs/ft (110 kg/m)	779 kips (3465 kN)	1256 kips (5587 kN)	-	-	-	-	-	-	-					



Connectors









Stop-Type Coupling

Bar Desig. & Nominal Dia.	Outside Diameter	Overall Length	Part Number
Grade 75	Grade	75 Coup	lings
#6 - 3/4" (19 mm)	1-1/4" (32 mm)	3-1/2" (89 mm)	R62-06
#7 - 7/8" (22 mm)	1-3/8" (35 mm)	4" (102 mm)	R62-07
#8 - 1" (25 mm)	1-5/8" (41 mm)	4-1/2" (114 mm)	R62-08
#9 - 1-1/8" (29 mm)	1-7/8" (48 mm)	5" (127 mm)	R62-09
#10 - 1-1/4" (32 mm)	2" (51 mm)	5-1/2" (140 mm)	R62-10
#11 - 1-3/8" (36 mm)	2-1/4" (57 mm)	6" (152 mm)	R62-11
#14 - 1-3/4" (43 mm)	2-7/8" (73 mm)	6" (152 mm)	R62-14
#18 - 2-1/4" (57 mm)	3-1/2" (89 mm)	7-1/8" (181 mm)	R62-18
#20 - 2-1/2" (64 mm)	4" (102 mm)	8" (203 mm)	R62-20
#24 - 3" (76 mm)	5" (127 mm)	9-3/4" (248 mm)	R62-24
#28 - 3-1/2" (89 mm)	5-1/2" (140 mm)	12" (305 mm)	R62-28
150 KSI	150 K	(SI Coupli	ings
1" (26 mm)	1-3/4" (44 mm)	4" (102 mm)	R72-08
1-1/4" (32 mm)	2-1/8" (54 mm)	4-1/2" (114 mm)	R72-10
1-3/8" (36 mm)	2-3/8" (60 mm)	5" (127 mm)	R72-11
1-3/4" (46 mm)	3" (76 mm)	8-1/2" (216 mm)	R72-14
2-1/4" (57 mm)	3-1/2" (89 mm)	8-1/2" (216 mm)	R72-18
2-1/2" (65 mm)	4-1/4" (108 mm)	8-5/8" (219 mm)	R72-20
3"(75 mm)	5" (127 mm)	11-7/8" (302 mm)	R72-24
		-	

Sleeve Nut

	00101	
Across Flats	Overall Length	Part Number
Grade	75 Sleev	e Nuts
1-1/4" (32 mm)	5-1/2" (140 mm)	R63-06SN
1-1/2" (38 mm)	6-1/2" (165 mm)	R63-07SN
1-5/8" (41 mm)	7-1/2" (191 mm)	R63-08SN
1-7/8" (48 mm)	8-1/2" (216 mm)	R63-09SN
2-1/4" (57 mm)	9-1/4" (235 mm)	R63-10SN
2-3/8" (60 mm)	10" (254 mm)	R63-11SN
3" (76 mm)	12" (305 mm)	R63-14SN
3-1/2" (89 mm)	13-1/2" (343 mm)	R63-18SN
4" (102 mm)	14-1/2" (368 mm)	R63-20SN
4-1/2" (114 mm)	16" (406 mm)	R64-24SN
5-1/2" (140 mm)	18" (457 mm)	R64-28SN
150 I	KSI Sleeve	Nuts
2" (51 mm)	6-1/2" (165 mm)	R73-08SN
2-1/2" (64 mm)	8" (203 mm)	R73-10SN
2-3/4" (70 mm)	9-1/2" (241 mm)	R73-11SN
3" (76 mm)	13" (330 mm)	R73-14SN
3-1/2" (89 mm)	14-1/4" (362 mm)	R73-18SN
4" (102 mm)	16-1/2" (419 mm)	R73-20SN
4-3/4" (121 mm)	18-1/4" (464 mm)	R74-24SN

Turnbuckle

Overall Length	Working Load	Part Number
Grade	75 Turnb	uckles
8-7/8" (225 mm)	9.3 kips (41 kN)	CTB21G06
9-1/8" (232 mm)	11.6 kips (52 kN)	CTB26G07
15-1/8" (384 mm)	15.2 kips (68 kN)	CTB30G08
15-3/4" (400 mm)	21 kips (93 kN)	CTB36G09
17-1/2" (445 mm)	26 kips (116 kN)	CTB10G10
17-1/2" (445 mm)	37 kips (165 kN)	CTB46G11
12-5/8" (321 mm)	48 kips (214 kN)	CTB53G14
14-3/4" (375 mm)	79.4 kips (353 kN)	CTB67G18
22-1/2" (572 mm)	100 kips (445 kN)	CTB70G20
18" (457 mm)	168 kips (746 kN)	CTB88G24
22-1/2" (572 mm)	234 kips (1040 kN)	CTB98G28
150 K	SI Turnbı	uckles
17-1/2" (445 mm)	26 kips (116 kN)	CTB40K08
17-1/2" (445 mm)	37 kips (165 kN)	CTB50K10
19-5/8" (498 mm)	48 kips (214 kN)	CTB54K11
22-1/2" (572 mm)	79.4 kips (353 kN)	CTB65K14
22-1/2" (572 mm)	122 kips (544 kN)	CTB87K18
18" (457 mm)	168 kips (746 kN)	CTB88K20
22-1/2" (572 mm)	234 kips (1040 kN)	CTB98K24

Clevis

Overall Length	Working Load	Part Number
Gr	ade 75 Cle	vis
7-7/8" (200 mm)	15 kips (67 kN)	CL3G06
7-7/8" (200 mm)	15 kips (67 kN)	CL3G07
9-5/8" (244 mm)	21 kips (93 kN)	CL4G08
9-5/8" (244 mm)	21 kips (93 kN)	CL4G09
11-3/4" (298 mm)	37.5 kips (167 kN)	CL5G10
11-3/4" (298 mm)	37.5 kips (167 kN)	CL5G11
13-3/4" (349 mm)	54 kips (240 kN)	CL6G14
15-1/2" (394 mm)	68.5 kips (305 kN)	CL7G18
18-1/8" (460 mm)	135 kips (601 kN)	CL8G20
18-1/8" (460 mm)	135 kips (601 kN)	CL8G24
18-1/8" (460 mm)	135 kips (601 kN)	CL8G28
15	0 KSI Cle	vis
11-3/4" (298 mm)	37.5 kips (167 kN)	CL5K08
11-3/4" (298 mm)	37.5 kips (167 kN)	CL5K10
13-3/4" (349 mm)	54 kips (240 kN)	CL6K11
15-1/2" (394 mm)	68.5 kips (305 kN)	CL7K14
18-1/8" (460 mm)	135 kips (601 kN)	CL8K18
18-1/8" (460 mm)	135 kips (601 kN)	CL8K20
18-1/8" (460 mm)	135 kips (601 kN)	CL8K24

Couplers

EFTCG ROCKBARS mechanical couplers develop 100% of the All-Thread-Bar published ultimate strength. Couplers can be ordered Tap Thru or Stop-Type (ensuring 50:50 engagement). A coupler, as opposed to a turnbuckle or sleeve nut, is generally used when a splice is required and tensioning of the tie rod is easily accessible externally at the nut/plate interface.

Turnbuckles & Sleeve Nuts

Sleeve Nuts and Turnbuckles are ideal when tensioning or adjusting of the tie rods is required internally at the bar to bar connection. The sleeve nut is less susceptible to bending than the turnbuckle, however the turnbuckle allows the installer to see the thread engagement. Both components require right and left hand threads. Clevis

A clevis can be used when tie rods are designed for angle adjustment, or when access to the outer side of the sheet pile is difficult. Designers must provide the hole diameter required in the structural steel to allow for proper sizing of the clevis pin. Pin diameters are available from 3/4" through 4-1/4" diameter.

Articulating Coupler

EFTCG ROCKBARS offers a specially designed articulating couplers for longer tie rod systems that allows the designer to mitigate soil backfill settlement concerns that potentially could cause failure of the tie rod in bending or shear. The articulating coupler allows freedom of vertical rotation on each side of the system as settle-ment occurs.





Other Accessories







Hex/Collar Nut

Spherical	Washers/Hex	Nuts
------------------	-------------	------

Hardened Washers

		//	SA/COII	ai Nut				
Bar Desig. & Nominal Dia.		Across Flats	Across Corners	Thickness	Part Number			
Grade 75			Grade 75					
#6 - 3/4" (19 mm)		1-1/4" (32 mm)	1.44" (37 mm)	1-1/8" (29 mm)	R63-06			
#7 - 7/8" (22 mm)		1-7/16" (37 mm)	1.66" (42 mm)	1-1/4" (32 mm)	R63-07			
#8 - 1" (25 mm)		1-5/8" (41 mm)	1.88" (48 mm)	1-3/8" (35 mm)	R63-08			
#9 - 1-1/8" (29 mm)		1-7/8" (48 mm)	2.17" (55 mm)	1-1/2" (38 mm)	R63-09			
#10 - 1-1/4" (32 mm)		2" (51 mm)	2.31" (59 mm)	2" (51 mm)	R63-10			
#11 - 1-3/8" (36 mm)		2-1/4" (57 mm)	2.60" (66 mm)	2-1/8" (54 mm)	R63-11			
#14 - 1-3/4" (43 mm)		2-3/4" (70 mm)	3.18" (81 mm)	2-1/2" (64 mm)	R63-14			
#18 - 2-1/4" (57 mm)		3-1/2" (89 mm)	4.04" (103 mm)	3-3/4" (95 mm)	R63-18			
#20 - 2-1/2" (64 mm)		4" (102 mm)	4.62" (117 mm)	3-3/4" (95 mm)	R63-20			
#24 - 3" (76 mm)		4-1/2" (114 mm)	OD 5" (127 mm)	4-3/8" (111 mm)	R64-24*			
#28 - 3-1/2" (89 mm)		5-1/2" (140 mm)	OD 6" (152 mm)	5-1/2" (140 mm)	R64-28*			
150 KSI			150 KSI F	lex Nuts				
1" (26 mm)		1-3/4" (44 mm)	2.0" (51 mm)	1-5/8" (41 mm)	R73-08			
1-1/4" (32 mm)		2-1/4" (57 mm)	2.6" (66 mm)	1-7/8" (48 mm)	R73-10			
1-3/8" (36 mm)		2-1/2" (64 mm)	2.9" (73 mm)	2-1/8" (54 mm)	R73-11			
1-3/4" (46 mm)		3" (76 mm)	3.5" (88 mm)	3-1/2" (89 mm)	R73-14			
2-1/4" (57 mm)		3-1/2" (89 mm)	4" (102 mm)	3-3/4" (95 mm)	R73-18			
2-1/2" (65 mm)		4-1/4" (108 mm)	4.9" (124 mm)	3-3/4" (95 mm)	R73-20			
3" (75 mm)		4-1/2" (114 mm)	OD 5" (127 mm)	5-1/2" (140 mm)	R74-24*			
*Rounded Collar Nuts with flats								

Outside Dome	Thickness	Across Flats	Part Number
	le 75 Sphe		
2" (51 mm)	35/64" (14 mm)	-	R81-0675
2-1/4" (57 mm)	39/64" (15 mm)	-	R81-0775
2-1/2" (64 mm)	5/8" (16 mm)	-	R81-0875
2-3/4" (70 mm)	3/4" (19 mm)	-	R81-0975
3" (76 mm)	53/64" (21 mm)	-	R81-1075
3-1/4" (83 mm)	29/32" (23 mm)	-	R81-1175
3-3/4" (95 mm)	1-7/64" (28 mm)	-	R81-1475
5" (127 mm)	1-13/32" (36 mm)	-	R81-1875
5-1/4" (133 mm)	1-1/2" (38 mm)	-	R81-2075
6-1/2" (165 mm)	1-7/8" (48 mm)	-	R81-2475
7" (178 mm)	1-1/2" (38 mm)	-	R81-2875
150	KSI Sphei	rical Hex I	Nuts
2-1/2" (64 mm)	2-1/4" (57 mm)	1-3/4" (44 mm)	R88-08
3-1/8" (80 mm)	2-3/4" (70 mm)	2-1/4" (57 mm)	R88-10
3-5/8" (90 mm)	3-1/4" (83 mm)	2-1/2" (64 mm)	R88-11
4" (102 mm)	3-1/2" (89 mm)	3" (76 mm)	R88-14
5-1/2" (140 mm)	5-1/4" (133 mm)	3-1/2" (89 mm)	R73-18 * R81-18
6" (152 mm)	5-1/2" (140 mm)	4-1/4" (108 mm)	R73-20 * R81-20
7" (178 mm)	7-1/2" (191 mm)	4-1/4" (108 mm)	R74-24 ** R81-24
* Standard Nu ** Rounded C	ut with Spheric		

Outside	Inside	Thickness	Part
Diameter	Diameter		Number
Grad	le 75 Hard	lened Was	hers
1-3/4"	15/16"	5/32"	R9F-07-436
(44 mm)	(24 mm)	(4 mm)	
2"	1-1/8"	5/32"	R9F-08-436
(51 mm)	(29 mm)	(4 mm)	
2-1/4"	1-1/4"	5/32"	R9F-09-436
(57 mm)	(32 mm)	(4 mm)	
2-1/4"	1-1/4"	5/32"	R9F-09-436
(57 mm)	(32 mm)	(4 mm)	
2-1/2"	1-3/8"	5/32"	R9F-10-436
(64 mm)	(35 mm)	(4 mm)	
3"	1-5/8"	5/32"	R9F-12-436
(76 mm)	(41 mm)	(4 mm)	
3-3/8"	1-7/8"	7/32"	R9F-14-436
(86 mm)	(48 mm)	(6 mm)	
4-1/2"	2-5/8"	9/32"	R9F-20-436
(114 mm)	(67 mm)	(7 mm)	
5"	2-7/8"	9/32"	R9F-22-436
(127 mm)	(73 mm)	(7 mm)	
6"	3-3/8"	9/32"	R9F-26-436
(142 mm)	(86 mm)	(7 mm)	
7"	3-7/8"	9/32"	R9F-30-436
(178 mm)	(98 mm)	(7 mm)	
150	,	ened Was	hers
2-1/4"	1-1/4"	5/32"	R9F-09-436
(57 mm)	(32 mm)	(4 mm)	
2-3/4"	1-1/2"	5/32"	R9F-11-436
(70 mm)	(38 mm)	(4 mm)	
3"	1-5/8"	5/32"	R9F-12-436
(76 mm)	(41 mm)	(4 mm)	
3-3/4"	2-1/8"	7/32"	R9F-16-436
(95 mm)	(54 mm)	(6 mm)	
4-1/2"	2-5/8"	9/32"	R9F-20-436
(114 mm)	(67 mm)	(7 mm)	
5"	2-7/8"	9/32"	R9F-22-436
(127 mm)	(73 mm)	(7 mm)	
6"	3-3/8"	9/32"	R9F-26-436
(152 mm)	(86 mm)	(7 mm)	

Rounded Collar Nut with Spherical Washer assembly.

Bearing Plates

EFTCG ROCKBARS supplies anchorage plates that can be customized for each application. accommodate spherical washers, protection continuity and holes that allow attachment to steel whalers and sheet pile.

Plates can be flat, dished to include trumpets for corrosion



End Caps

EFTCG ROCKBARS offers end caps produced from fiber reinforced nylon, steel or PVC to provide corrosion protection at exposed anchor ends. Most often the caps are packed with corrosion inhibiting wax or grease. Caps made from reinforced nylon and steel are used in UV exposed areas. The fiber reinforced nylon end cap meets the Florida DOT standards.

Screw-on Fiber **Reinforced Nylon Cap**












Screw-on **PVC Cap**


Slip-on PVC Cap w/ Plastic Nut














Corrosion Protection

Corrosion Protection Method	Abrasion Resistance (4 = best)	Typical Thickness	Relative Cost (3 = highest)	Production Lead Time	Can be Applied to Accessories?	
Hot Dip Galvanizing	4	3-4 mils	2	2-4 weeks	yes	no
Epoxy Coating	1	12-15 mils	1	2-3 weeks	yes	no
Pre-Grouted Bars	3	2", 3" or 4" tubing	3	2 weeks	no	yes
Bitumastic Tape	2	N.A.	2	field applied	yes	yes
Coal Tar Epoxy	3	up to 35 mils	1	2-3 weeks	yes	yes



Hot Dip Galvanizing

Zinc serves as a sacrificial metal corroding preferentially to the steel. Galvanized bars have excellent bond characteristics to grout or concrete and do not require as much care in handling as epoxy coated bars. However, galvanization of anchor rods is more expensive than epoxy coating and often has greater lead time. Hot dip galvanizing bars and fasteners should be done in accordance with ASTM A153. Typical galvanized coating thickness for steel bars and components is between 3 and 4 mils. 150 KSI high strength steel bars shall require special cleaning procedures to avoid problems associated with hydrogen embrittlement in compliance with ASTM A143.



Epoxy Coating

Fusion bonded epoxy coating of steel bars to help prevent corrosion has been successfully employed in many applications because of the chemical stability of epoxy resins. Epoxy coated bars and fasteners should be done in accordance with ASTM A775 or ASTM A934. Epoxy coated bars and components are subject to damage if dragged on the ground or mishandled. Heavy plates and nuts are often galvanized even though the bar may be epoxy coated since they are difficult to protect against abrasion in the field. Epoxy coating patch kits are often used in the field for repairing nicked or scratched epoxy surfaces.



Pre-Grouted Bars

Cement Grout filled corrugated polyethylene tubing is often used to provide an additional barrier against corrosion attack in highly aggressive soils. These anchors are often referred to as MCP or Multiple Corrosion Protection anchors. The steel bars are wrapped with an internal centralizer then placed inside of the polyethylene tube where they are then factory pre-grouted. When specifying couplings with MCP ground anchors, verify coupling locations with a EFTCG ROCKBARS representative.



Bitumastic Tape

This is a non-woven synthetic fabric, fully impregnated and coated with neutral petroleum based compound. This product is stable in composition and plasticity over a wide temperature range, and is commonly applied in the factory. Bars should be cleaned thoroughly prior to use. Thickness is on the average 45 mils.



Coal Tar Epoxy

Coal tar epoxy has shown to be abrasion resistant, economical and durable. This product when specified should meet or exceed the requirements of (a) Corp of Engineers C-200, C200a and (b) AWWA C-210-92 for exterior. Typically the dry thickness is between 8 and 24 mils. Make sure the surfaces of the bar are clean and dry before coating.

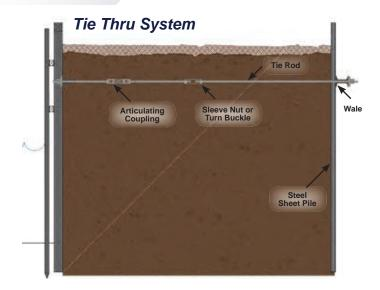



Heat Shrink Tubing


Provides a corrosion protected seal when connecting smooth or corrugated segments.

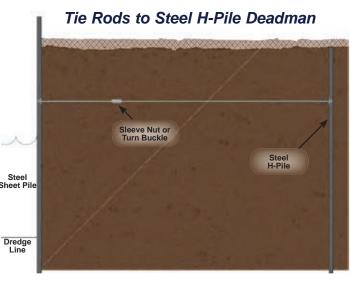


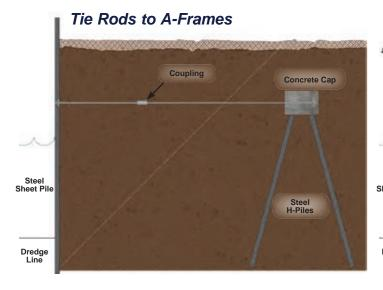
Typical Applications

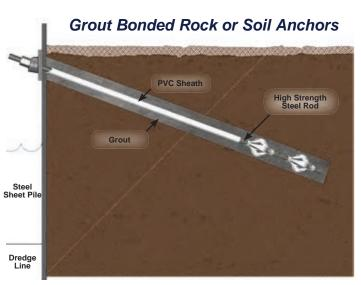














Manta Ray & Stingray Soil Anchors

Manta Ray® and Stingray® earth anchors are driven tipping plate soil anchors dependent on soil strength for reaction of tensile loads. Manta Ray anchors have working loads up to 20 kips, and Stingray anchors have working loads up to 50 kips. After driving the anchor to the required depth, the driving tool (called drive steel) is removed. The anchor is then tipped and proof tested with EFTCG ROCKBARS Anchor Locking Kit from its edgewise-driving position to present its bearing area to the soil. This is called "load locking" and provides an immediate proof test of each anchor.

Manta Ray and Stingray anchors offer many significant advantages:

- · Fast, easy installation
- Immediate proof test results
- No grout
- · Inexpensive installation equipment
- Environmentally friendly
- No drilling required
- Anchors for a wide range of soils & applications







There are eight **Manta Ray Anchors** and three **Stingray Anchors** with light to heavy duty holding capacities. All anchors are made of galvanized ductile iron, can be driven with the drive steel set (except the MR-88 & M-68) and can be tested to the desired holding capacity with the load locker. The anchors are designed to utilize solid steel rods as load carrying members.

Manta Ray & Stingray Anchors

		Recommend	Weight	
Anchor Manta Ray	Structural Safety - Factor 2:1	Diameter	Part Number	per Each
MR-68	2.5 kips (11 kN)	3/8" (10 mm)	B8S-03	1 lbs (0.45 kg)
MR-88	5 kips (22 kN)	1/2" (12 mm)	B8S-04	2.2 lbs (1 kg)
MR-4	8.5 kips (36 kN)	#6 - 3/4" (20 mm)	R61-06	4.7 lbs (2.1 kg)
MR-3	10 kips (45 kN)	#6 - 3/4" (20 mm)	R61-06	6 lbs (2.7 kg)
MR-2	20 kips (89 kN)	#6 - 3/4" (20 mm)	R61-06	10 lbs (4.5 kg)
MR-1	20 kips (89 kN)	#6 - 3/4" (20 mm)	R61-06	12 lbs (5.4 kg)
MR-SR	20 kips (89 kN)	#6 - 3/4" (20 mm)	R61-06	21 lbs (9.5 kg)
MK-B	20 kips (89 kN)	#6 - 3/4" (20 mm)	R61-06	85 lbs (38.5 kg)
Sting Ray	S.F.	Diameter	Part Number	Weight
SR-1	45.5 kips (198 kN)	#9 - 1-1/8" (28 mm)	R61-09	47 lbs (21.3 kg)
SR-2	50 kips (223 kN)	#9 - 1-1/8" (28 mm)	R61-09	66 lbs (30 kg)
SR-3	50 kips (223 kN)	#9 - 1-1/8" (28 mm)	R61-09	91 lbs (41.2 kg)

EFTCG ROCKBARS Anchor Rods are fully threaded and can be field cut and coupled.

Anchor rod lengths: R61-06 & R61-09 - Up to 50 feet B8S-03 & B8S-04 - Up to 20 feet

Recommended: Galvanized rods should be cut to size prior to galvanizing to insure good nut fit.

Seawalls

The anchoring of seawalls with Manta Ray Anchors eliminates expensive and complicated tie-back methods. Minimal, if any, excavation is required. Using Manta Ray Anchors results in aesthetically pleasing and cost-effective seawall installations or rehabilitations.

Floating Docks & Moorings

From the Great Barrier Reef to the Red Sea, MANTA RAY anchors are used to anchor moorings that help protect coral reefs and other natural resources. Now there is an environmentally friendly anchor system that installs easily underwater with conventional equipment for buoys, floating docks, man made reefs and more.

Pipelines

Prevent movement of underwater pipeline with the MANTA RAY anchor. Simple installation procedures equate to significant time and cost savings.



Project Photos



Project: Pier 3 Replacement Contractor: Weeks Marine Location: Portsmout, VA



Project: Ohio River Bridge Contractor: Walsh Construction Location: Louisville, KY



Project: Igor's Seawall Contractor: R&R Drilling Location: Carlsbad, CA



Project: East Cliff Drive Bluff Stabilization Contractor: Drill Tech Drilling & Shoring Location: Santa Cruz, CA



Project: Elgin Air Force Base Contractor: C.W. Roberts Contracting & Contech Construction Products Location: Destin, FL



Project: San Clemente Island, Wilson Cove Pier Contractor: American Pacific Marine

Location: San Diego, CA





